

LENGTH MEASUREMENT CONVERSIONS

This file contains a few sheets to help your child memorize a few length measurement conversions.

You will find:

- 1. Conversions sheet
- 2. Cut and paste activity / folder game
- 3. Self-check interactive sheet
- 4. Picture cards to play memory, matching game or just to use as visual aids.

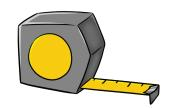
Thank you for downloading this file! I hope it can be useful to your family!

If you would like to share, please share a link to my blog or to the page that hosts these files.

Please do not link directly to just the PDF files. Please do not host or sell these files anywhere else.

Created by Grismar @ ©TheWiseNest.com

Graphics by graphicsfactory.com clker.com



LENGTH MEASUREMENT CONVERSIONS



2.54 cm _ 1 inch

12 inches

1 foot

36 inches

3 feet

__ | 1 yard

100 cm — 1 meter

about 39 inches

__ 1 __ meter

5280 feet



1 mile

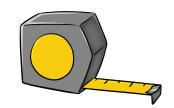
1.61 km



— 1 mile



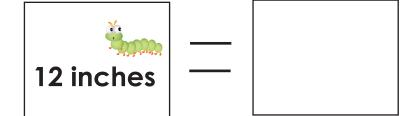
©TheWiseNest.com

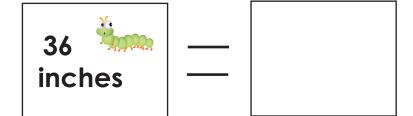


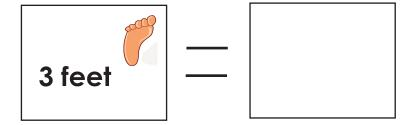
LENGTH MEASUREMENT CONVERSIONS



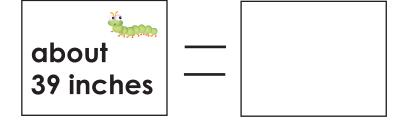
123456789101121314551781920123034578830-	
2.54	
cm	







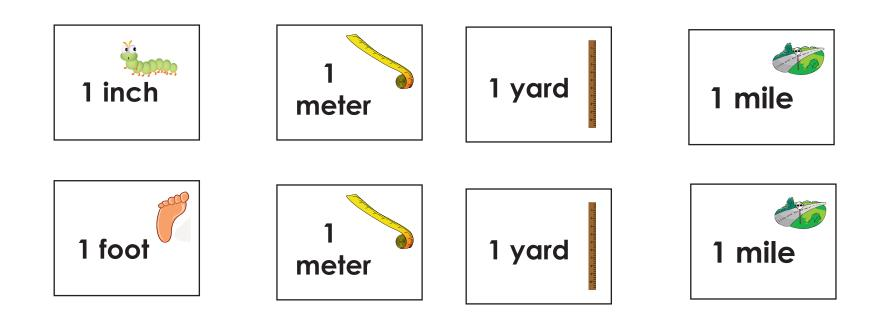
100	-
cm	_



5280		
feet		

1.61	
km	

The previous sheet can be used as a simple cut and paste activity using the pictures below, OR it can be assembled as a folder game. If using as a folder game, you will find labels for the front of the folder, folder tab and answer key on the next sheet.





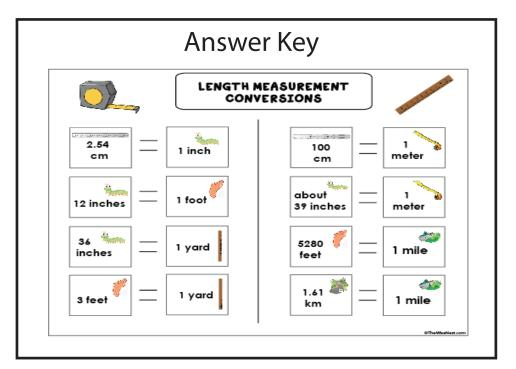
LENGTH MEASUREMENT FILE FOLDER GAME

DIRECTIONS:

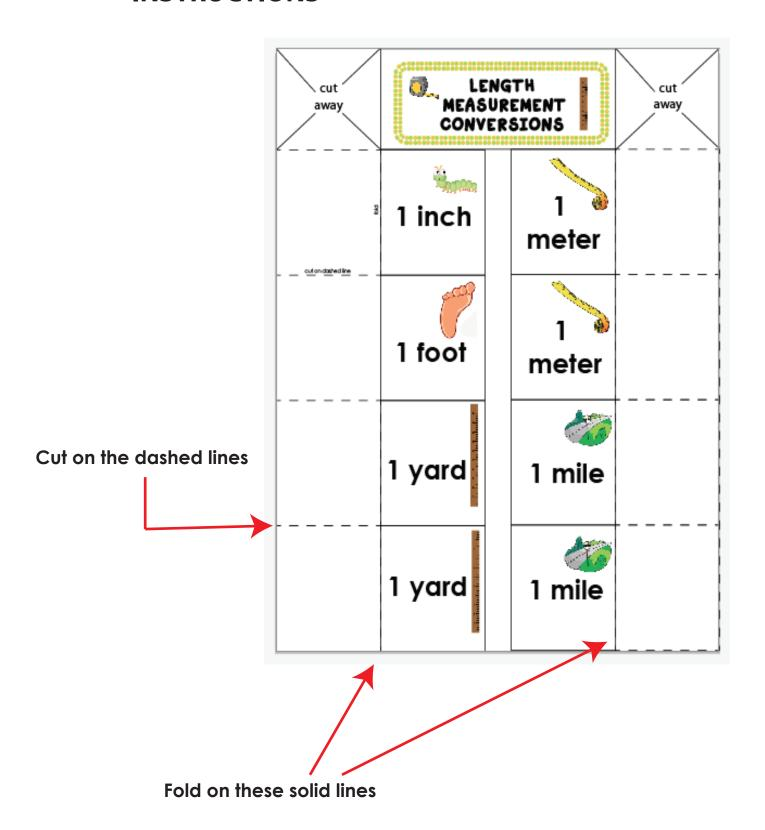
Match the picture cards to their correct equivalent



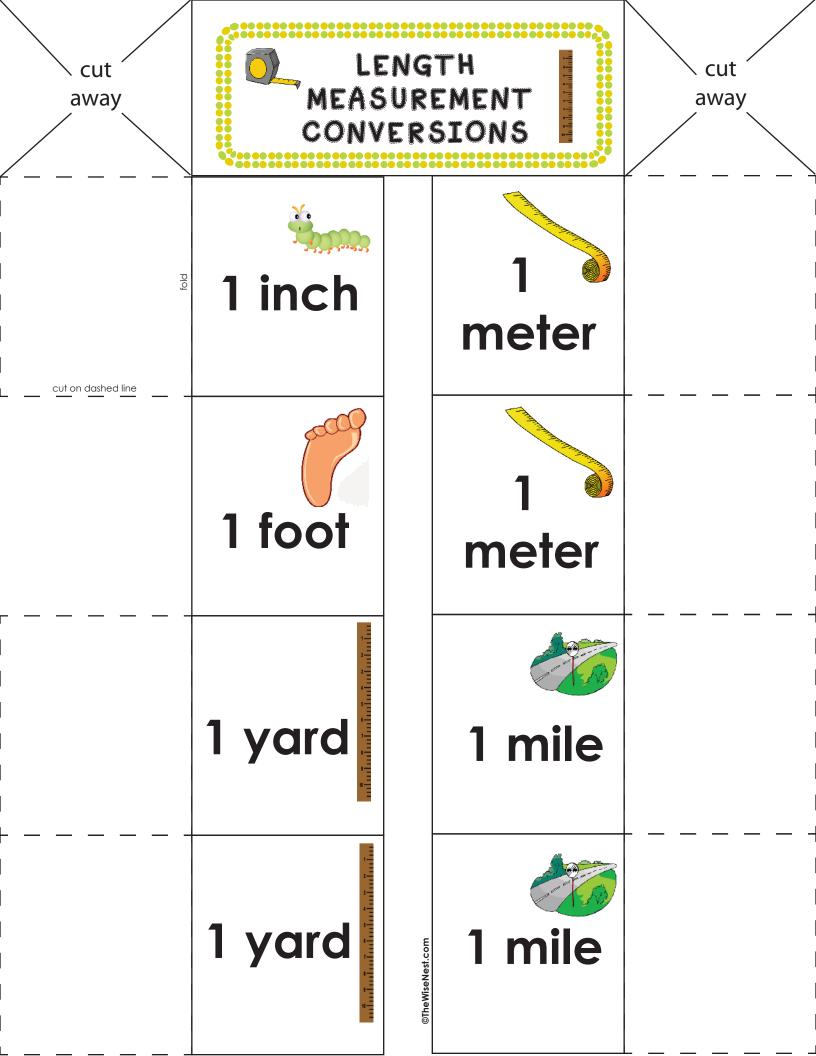
Length Measurement



INSTRUCTIONS



After you have cut and folded on the lines, glue the correct conversion on each flap.



Cut out and glue on the correct flap.

0

2.54 cm 100 cm

12 inches

about 39 inches

36 inches

5280 feet

3 feet





2.54 cm

©TheWiseNest.com



1 2 3 4 5 6 7 8 9 10 11 12 13 14 15 16 17 18 19 20 21 22 26 23 24 25 27 28 29 30... o

100 cm

©TheWiseNest.com

